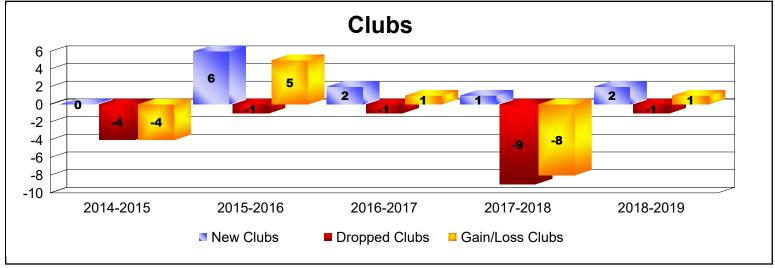
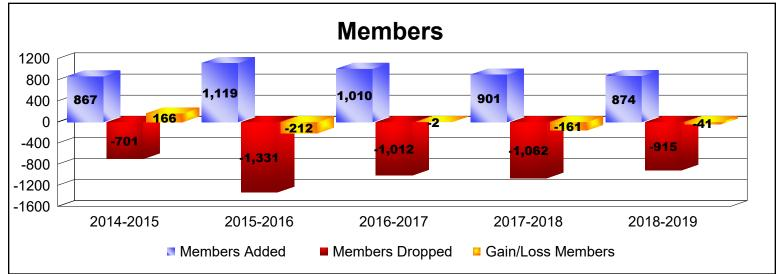
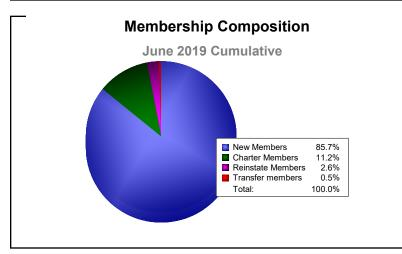
District 356 A

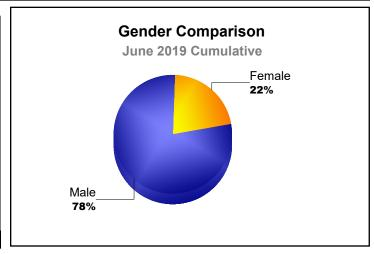
As of June 2019 Cumulative

Year	New Clubs	Dropped Clubs	Gain/ Loss Clubs	New Members	Charter Members	Reinstate Members	Transfer Members	Total Member Added	Total Members Dropped	Gain/ Loss Members
2014-2015	0	-4	-4	815	9	38	5	867	-701	166
2015-2016	6	-1	5	733	251	131	4	1119	-1331	-212
2016-2017	2	-1	1	823	140	29	18	1010	-1012	-2
2017-2018	1	-9	-8	729	64	24	84	901	-1062	-161
2018-2019	2	-1	1	749	98	23	4	874	-915	-41
Average	2	-3	-1	770	112	49	23	954	-1004	-50









MBR0065 Page 1 of 1 10/23/2019 1:29:20PM